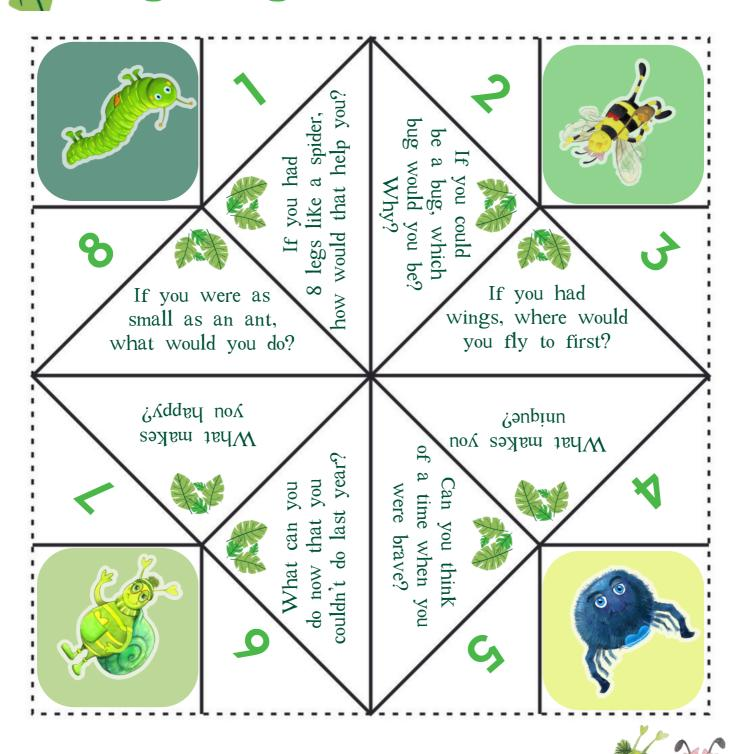
Fortune Teller



Hug-a-Bug Conversation Starters

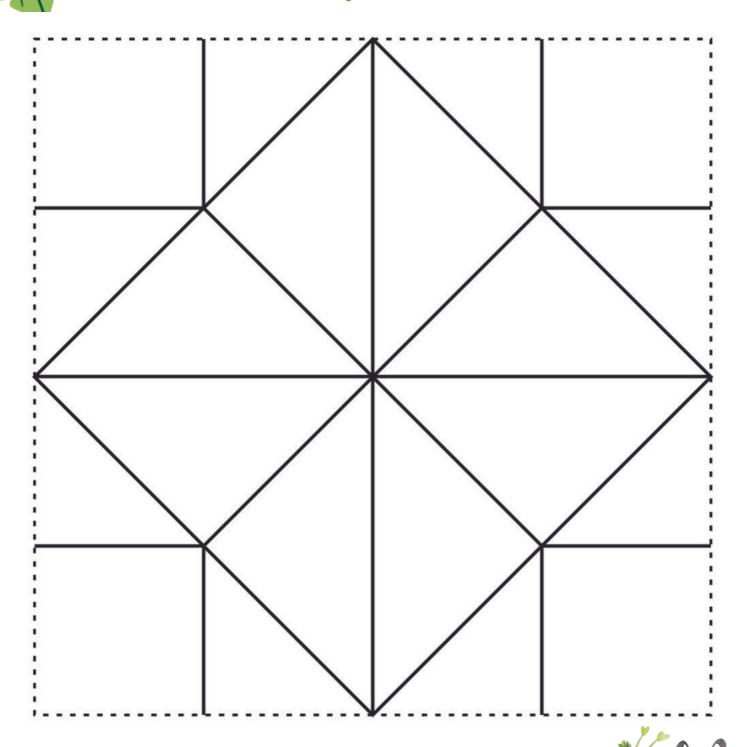


We'd love to see your completed playsheets. Share on socials @hugabug_world





Make your own!



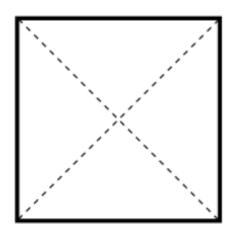
We'd love to see your completed playsheets. Share on socials @hugabug_world

Fortune Teller

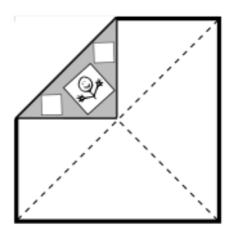


How to assemble

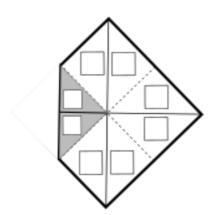
- 1. Fold the square paper corner to corner. Open the paper to see folds.
- Fold corners back to the middle of the folds.

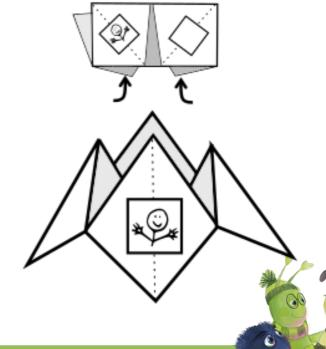


Turn the paper over Fold the corners back to the middle of the folds.



4. Place your fingers under the tabs.





We'd love to see your completed playsheets. Share on socials @hugabug_world



Shop Online











Use Code UNIQUE15 for 15% off!







in Hug-a-Bug World